HELPING TO KEEP BUILDING AMERICA.



BRICKCRAFT THE AMERICAN BRICKYARD








ALPINE | MODULAR SIZE SHOWN




ASHBURY | MODULAR SIZE SHOWN



AUTUMN BLEND | MODULAR SIZE SHOWN




BELLEVIDERE | QUEEN SIZE SHOWN




CAMPFIRE | QUEEN SIZE SHOWN




CEDAR CREEK | MODULAR SIZE SHOWN



BOSTONIAN | MODULAR SIZE SHOWN



CARDINAL RED | MODULAR SIZE SHOWN



CHICAGO HERITAGE | QUEEN SIZE SHOWN







CAMPFIREGRAND CHUTE VISITORS CENTER | GRAND CHUTE, WISCONSIN


TOP RIGHT BOTTOM RIGHT

OLDE HICKORY DRIFTWOOD | 2020 ST. JUDE DREAM HOME





CORAL BLEND | QUEEN SIZE SHOWN



CRAWFORD COMMONS | STANDARD SIZE SHOWN




DRIFTWOOD | QUEEN SIZE SHOWN




COUNTRY ROAD | QUEEN SIZE SHOWN




CUTAWBA | QUEEN SIZE SHOWN



FORT HARRISON | QUEEN SIZE SHOWN




HARVARD | MODULAR SIZE SHOWN



KLINKERS | STANDARD SIZE SHOWN



OLDE HICKORY | QUEEN SIZE SHOWN



HARVEST | MODULAR SIZE SHOWN



MIDNIGHT | QUEEN SIZE SHOWN



OLD INDIANA | QUEEN SIZE SHOWN







HARVARDSYNERGY AT THE MAYFAIR COLLECTION | WAUWATOSA, WISCONSIN

TOP RIGHT BOTTOM RIGHT

CEDAR CREEK OLD INDIANA

SIMBrick® SAME COLORS, SAME TEXTURE.

It's time to think outside the brick and transform your home or office in ways you never thought was possible with SlimBrick® from BrickCraft - America's Brick Yard.

Our natural brick tiles are tuly unique. Cut from one of our **26** 100% kiln-fired clay brick colors, these 5/8" thick pieces rely on the natural pigments of the clay for its color, giving SlimBrick® a vast array of patterns and hues. The brick tiles have a sawed back, carry the rough texture of the original brick throughout the layers and will give your project that much sought after look of genuine brick. SlimBrick is available in the same kiln run as your full brick order upon request.

Brickcraft's SlimBrick® offers an easy alternative to a traditional brick wall look. Our thin bricks are lighter than conventional brick, and are ideal for internal or external applications - from man caves and kitchens to accents in a hallway.



Benefits of SlimBrick®

LIGHTWEIGHT | ENVIRONMENTAL FRIENDLY | MATCHES FULL BRICK | EASY TO INSTALL | VERSATILE INSIDE AND OUT

THE IMPACT OF MORTAR. distinctive mortar techniques

The color hue and the mortar joint method of your project can make a big impact on the final look of your BrickCraft installation.

Any of the six popular grout techniques shown here will not only give you the old-world charm you desire, but will ensure watertight properties and maintain the structural integrity of free standing walls.



CONCAVE I MORTAR JOINT



FILISH ROUSHED I MODTAD IOIN



FLUSH TROWELED I MORTAR JOINT




RAKED I MORTAR JOINT




OVERGROUT | MORTAR JOIN



GRAPEVINE I MORTAR JOINT



RED RANGE | MODULAR SIZE SHOWN




TOWN HALL | QUEEN SIZE SHOWN




TWILIGHT | QUEEN SIZE SHOWN



SIGNATURE BLEND | MODULAR SIZE SHOWN



TRADITIONAL RED | MODULAR SIZE SHOWN



WABASH | MODULAR SIZE SHOWN

PLEASE NOTE: THIS LITERATURE IS INTENDED TO GENERALLY SHOW THE COLOR RANGE OF BRICKCRAFT COLORS. USING PRINT AND PHOTOGRAPHY, IT IS IMPOSSIBLE TO SHOW ALL COLORS, PERCENTAGES OF COLORS, TEXTURE AND THE IMPERFECTIONS THAT MAY BE CONTAINED IN BRICK. BRICK FROM DIFFERENT KILN RUNS MAY VARY SLIGHTLY IN COLOR RANGE AND TEXTURE.

PROUDLY MANUFACTURED IN USA BY



200 NORTH STATE ROAD 59
CENTERPOINT, IN 47840
812.835.2502 | FAX 812.835.2503 | INFO@BRICKCRAFT.COM
BRICKCRAFT.COM | FOLLOW US ON INSTAGRAM @BRICKCRAFTBRICK